

# Clean energy and water. The fundamentals of life.

Photon Energy Group is a global company that believes clean energy and water must be available to everyone.

Our **Photon Energy** business line provides solar power solutions covering the entire lifecycle of photovoltaic power systems; our proprietary portfolio of power plants has a total capacity of 91.9 MWp, and we provide O&M services to plants with a combined capacity of over 300 MWp worldwide.

**Photon Water** offers comprehensive clean water solutions, from treatment services to the management of wells and other resources.

Photon Energy N.V., the holding company for Photon Energy Group, is a publicly traded company in Warsaw, Prague and Frankfurt (ISIN NL0010391108, WKN A1T9KW) with publicly traded bonds on stock exchanges in Germany and the Czech Republic.

## **Shares & Bonds**

| THE SHARE                                     |                        |  |  |  |
|---|------------------------|--|--|--|
| ISIN<br>(Warsaw, Prague, Frankfurt Stock Excl | NL0010391108<br>hange) |  |  |  |
| Shares outstanding                            | 56,266,594             |  |  |  |
| Free-float shares                             | 13,648,144             |  |  |  |
| Market cap 25.04.2022                         | EUR 109,558 thousand   |  |  |  |
| Net debt 31.12.2021                           | EUR 90,864 thousand    |  |  |  |
| Enterprise value 25.04.2022                   | EUR 200,481 thousand   |  |  |  |

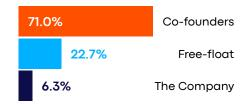
| BONDS         | <b>Green Bond 2021/27</b>    | EUR 2017/22                   | CZK 2016/23              |  |
|---------------|------------------------------|-------------------------------|--------------------------|--|
| ISIN          | DE000A3KWKY4                 | DE000A19MFH4                  | CZ0000000815             |  |
| Traded        | Open Market in<br>Frankfurt* | Open Market in<br>Frankfurt** | Free Market<br>in Prague |  |
| Coupon        | 6.50% per annum              | 7.75% per annum               | n 6% per annum           |  |
| Payment perio | od Quarterly                 | Quarterly                     | Monthly                  |  |
| Denomination  | EUR 1,000                    | EUR 1,000                     | CZK 30,000               |  |
| Redemption d  | late 22.11.2027              | 27. 10. 2022                  | 12. 12. 2023             |  |
|               |                              |                               |                          |  |

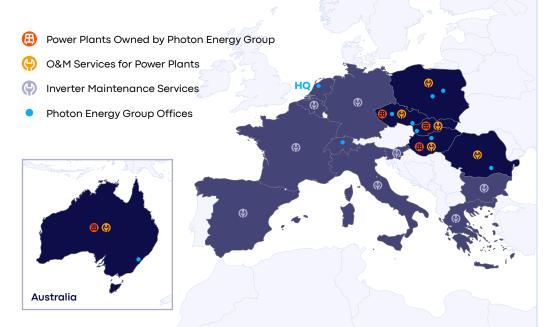
<sup>\*</sup> More information

# **Investment Highlights**

- Proven integrated sustainable business model and focused investment criteria
- ▶ Clear growth strategy and a dedicated team to execute it
- > Transparent group structure with defined business segments and profit lines
- > Transparent and open communication with capital markets and investors
- Experienced management team with a proven track record in the solar and water industries

# **Shareholding Structure**







120+ MWp constructed



91.9 MWp proprietary portfolio



103.3 GWh produced in 2021



**300+ MWp** O&M portfolio



740+ MWp project pipeline

<sup>\*\*</sup> Also listed on stock exchanges in Berlin, Hamburg, Hannover, Munich, Düsseldorf and Stuttgart



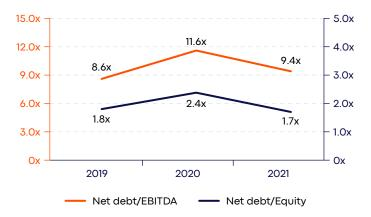
# **Key Financial Indicators**

All financial figures in thousands of EUR

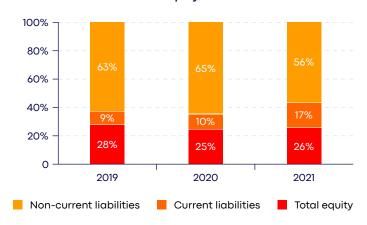
| Selected Financial Data    | 2019    | 2020    | 2021    |
|----------------------------|---------|---------|---------|
| Total revenues             | 30,154  | 28,258  | 36,359  |
| EBITDA                     | 7,942   | 8,440   | 9,584   |
| EBIT                       | 1,147   | -142    | -712    |
| Profit/loss after taxation | -726    | -8,693  | -6,433  |
| Other comprehensive income | 8,790   | 10,776  | 8,528   |
| Total comprehensive income | 8,064   | 2,084   | 2,095   |
| Liquid assets              | 15,104  | 14,290  | 39,362  |
| Total assets               | 137,017 | 158,905 | 196,618 |
| Total equity               | 37,843  | 40,074  | 51,538  |
| Total liabilities          | 99,175  | 118,828 | 145,080 |
| Operating cash flow        | 6,164   | 5,562   | 6,221   |

#### Revenue, EBITDA & Total Comprehensive Income 40,000 36,359 30,154 32,000 28,258 24,000 16,000 8 064 9,584 8,440 7,942 8,000 2,095 2.084 0 2019 2020 2021 EBITDA Total revenues Total comprehensive income

#### **Debt Ratios**



### **Breakdown of Liabilities & Equity**



# **Leadership Team**



### Georg Hotar CEO and Co-founder

Georg co-founded Photon Energy in 2008 and was the company's CFO until 2011. Since then he has spear-headed the group's expansion in Europe and overseas as CEO. Georg has extensive knowledge of the solar energy industry as well as in international finance. Before Photon Energy, Georg established a finance and strategy advisory boutique focused on the CEE region and previously held various positions in financial services in London, Zurich and Prague.



### Michael Gartner CTO and Co-founder

Michael developed one of the first large PV installations in the Czech Republic before co-founding Photon Energy in 2008. Michael was CEO of Photon Energy until rolling out the company's business in Australia. Michael is instrumental in driving Photon Energy's off-grid and solar-hybrid power solutions. Before Photon Energy, Michael ran an investment boutique and was an analyst and head of fixed income sales at ING and Commerzbank Securities in Prague.



### Clemens Wohlmuth CFC

Clemens joined Photon Energy in 2012 and is responsible for the group's financial activities and strategies. He contributes many years of experience in financial management, having run his own consulting practice focused on financial services and interim management. Prior to this, he was CFO and later CEO at Telekom Austria's subsidiary, Czech On Line. From 1994 to 2000 he was Senior Manager for Ernst & Young Consulting in Austria and worked on several reorganisation projects in Central Europe.